

R_: The Exponential Growth of Rootkit Techniques

by

Jamie Butler

Bill Arbaugh

Nick Petroni



Agenda

Definitions

Emerging trends

Historical rootkits

Corporate rootkits

Rootkit techniques

Rootkit detection

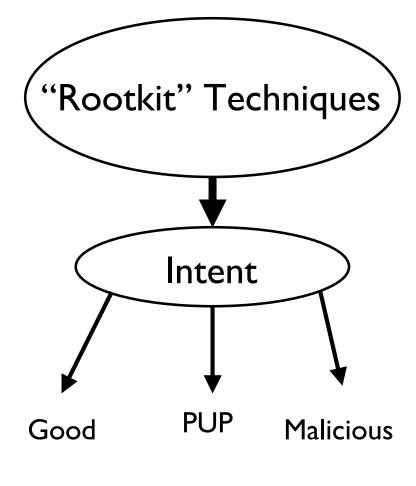
Conclusion



Definition of a Rootkit

Software that hides itself or other objects, such as files, processes, and Registry keys, from view of standard diagnostic, administrative, and security software. -Mark Russinovich

Malicious and good programs can use the same techniques- the difference is intent!





Categorization as malicious depends on intent and approval

Good vs. Evil intent

Intent is predicated upon

Informed consent of the owner or user of the computer system

Approval of the owner or user of the computer system

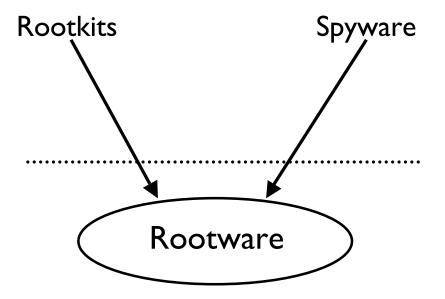


Rootkits vs. Spyware

Rootkits hide resources

Spyware collects data

Rootware: software that collects data without the knowledge and consent of the owner of the system and that employs stealth to further that ignorance





Rootware in the Wild

MiniKeylogger*

Monitors keystrokes, file operations, dial-up activities, and Internet Explorer

Hides process and service using a driver

Powered Keylogger*

Logs keystrokes, mouse clicks, passwords, web-activities, e-mail activities, screen shots, and idle status.

Hides all files, directories, Registry entries, and processes it creates using a driver

* Source: Symantec Security Response http://securityresponse.symantec.com



Historical Background

Cuckoo's Egg

Late 1980's

Access discovered because of a 75 cent accounting imbalance

Hiding Out Under UNIX by Black Tie Affair

Circa 1989

Phrack Volume Three, Issue 25

Hid tty from "who"



Historical Background

SunOS 4.x Rootkit

CERT Advisory CA-1994-01

Replaced system files – ps, ls, du, login, netstat

Windows NT Rootkit

Circa 1999 – Greg Hoglund

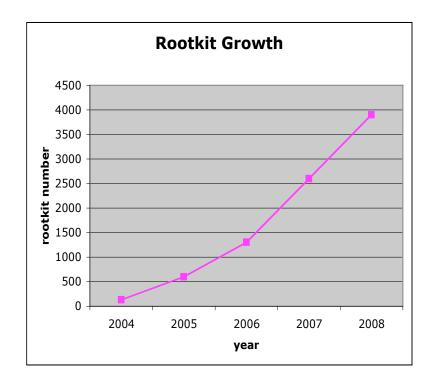
Hooked the kernel in memory



Recent Explosion

400% growth in the number of rootkits recorded by McAfee from 2004 to 2005

McAfee predicts an annual growth rate of at least 650% over the next two or three years for the current Windows architecture





Rootkit Techniques

- One way to hide is to gain control of execution Replace system programs Hooks Callbacks Specialized registers Layered drivers Others
- Another way to hide is to manipulate kernel data itself Lists of processes, drivers, etc. Handle tables Others

Virtualization



Hooks

Inline function hooks – similar to hotpatching

Part of original function is overwritten with an instruction that causes a change in execution

System call hooks – used in the NT Rootkit

Replace addresses of functions within a table provided by the kernel

Import Address Table (IAT) hooks – used in many user land rootkits

Replace address of imported function from one DLL with the address of a different function



Hooks

IDT hooks – used in the Shadow Walker Rootkit

Replace in the table that handles interrupts, the IDT, the Interrupt Service Routine (ISR) address with the address of a rootkit function

IRP table hooks

All drivers have a function table corresponding to the different form of I/O Request Packets (IRPs) the driver will handle

Replace the addresses in the original IRP table



Callbacks

A callback is a documented way to gain execution control by registering a function to be "called back" when a certain event occurs on the system. Callback registration is exposed by the operating system in the form of an API.

Examples

Windows Message Hooks -most keylogging spyware

File system callbacks

Object Manager functions

NDIS protocols



Special Registers

Debug registers

Can be used to gain execution when execution reaches a certain point or when there is a memory access on a particular location

Model Specific Registers (MSRs)

Can be used to gain control when certain instructions are executed such as SYSENTER

Similar to an IDT hook



Layered Device Drivers

Allows the interception of all I/O

- Keyboard
- File system
- Network



Direct Kernel Object (data) Manipulation

- Unlink the list of processes and drivers
 - FU Rootkit
- Alter handle tables
 - FUTo Rootkit



VM Rootkits

SubVirt

- University of Michigan and Microsoft Research Works against VMWare and Virtual PC Places the OS within a virtual machine Modifies the boot sector for persistence Blue Pill Joanna Rutkowska
 - Relies upon AMD SVM Technology



Current Rootkit Detection Methods

Heuristic or Behavioral Detection

Integrity Detection

Signature Based Detection

Diff Based or Cross View Detection



Examples

- Integrity Checkers Komoku and SVV
- Signature Scanners AV Products
- Behavior and Cross View Based Approaches
 - Microsoft Strider GhostBuster
 - SysInternals' Rootkit Revealer
 - RAIDE



Integrity Types

Bitwise Integrity Checks

Komoku and SVV

Semantic Integrity Checks

Komoku



Bitwise Integrity

Detects unauthorized changes to system files or to loaded OS components in memory.

Uses a baseline database containing their hash values

Periodically calculates and compares the hashes of these files against the trusted baseline.

Example: Komoku and SVV

Verifies that immutable code and data in system memory has not been altered

Very powerful but difficult to do right



Semantic Integrity

Unlike bitwise integrity which only ensures that scalar bit values remain invariant, Semantic integrity ensures that a first order logic predicate remains invariant.

This enables detection of DKOM and other sophisticated attacks that target the structures within an operating system.



Signature Based Detection

"Fingerprint Identification"

Searches memory or the file system for unique byte patterns (signatures) found in the rootkit's code.

Tried N' True Approach - Has been used by AV scanners for many years.

Highly accurate, but ineffective against unknown rootkit / malware variants (for which a signature does not exist) or deliberately obsfucated code.



Behavioral Detection

Attempts to detect the effects of a rootkit on the victim system which means it may detect previously unknown rootkits.

Detecting diverted execution paths.

Deviations in executed instructions – PatchFinder by Joanna Rutkowska

Detecting alterations in the number, order, and frequency of system calls.

May suffer from a high false positive rate.

Most end users don't have the skill to screen out false positives.



Cross View Based Detection

Uses two views of same information

Example:

Walk the list of EPROCESS structures in memory

Call ZwQuerySystemInformation

Compares results

Any differences are reported

Often uses undocumented structures

Occasionally uses "clean" and "dirty" boots for comparison



What makes detection so hard?

Determining intent – good vs. evil

Many third party security add-ons employ the same methods as rootkits

Example

UAY Rootkit

Zone Alarm



Conclusion



Questions?